


ENTREPRENEURSHIP

EMPLOYABILITY

EDUCATION

ECONOMIC AND MANAGEMENT SCIENCES (EMS)



	_ =	%
50		

Worksheet No	Type of Activity	Allocated Marks	Marks Obtained	Moderated Mark: Internal	Moderated Mark: External
1	Circle Thinking Map	05			
2	The Bubble Map	08			
3	The Tree Map	12			
4	Interview Research Questions	08		400	
5	Interview Notes (Responses)	08		TOUT	
6	Presentation on local hero	05		Innn	
7	Choosing the form of ownership	04		nnni	
	TOTAL	50			

| TERM 3 EMS PROJECT FOR SBA |





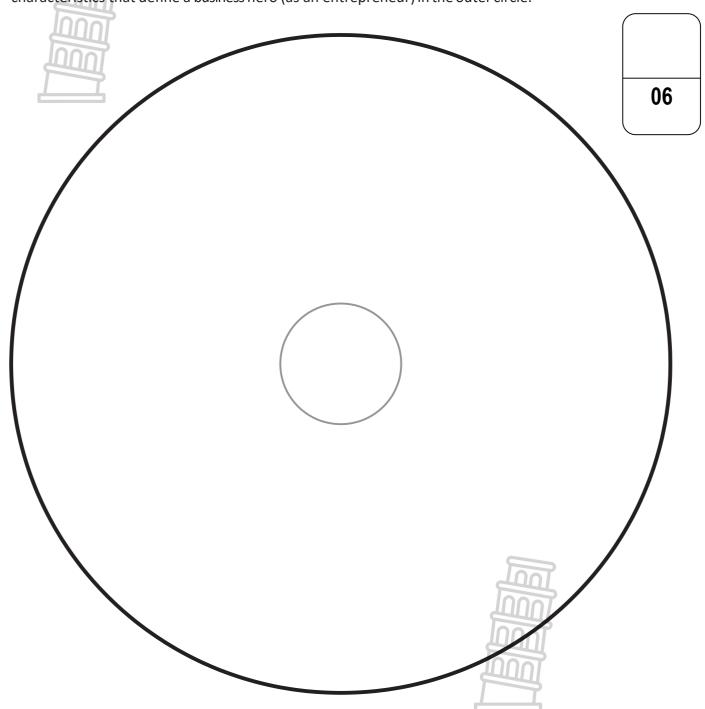


Worksheet 1

Circle Thinking Map

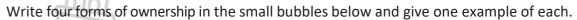


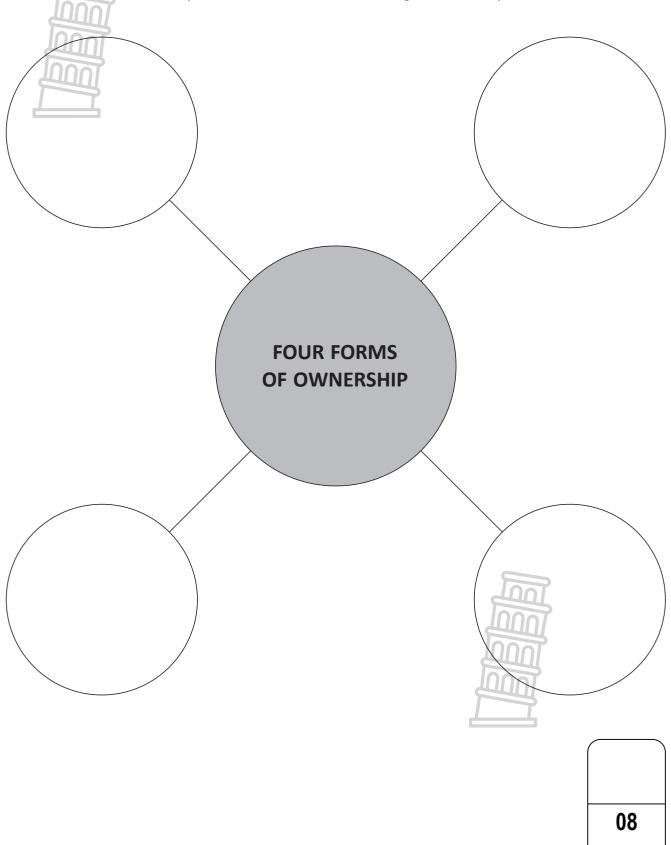
Use the Circle Map below to write a 'BUSINESS HERO' identified or researched in the middle and add 6 characteristics that define a business hero (as an entrepreneur) in the outer circle.



Worksheet 2

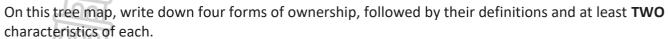
The Bubble Map

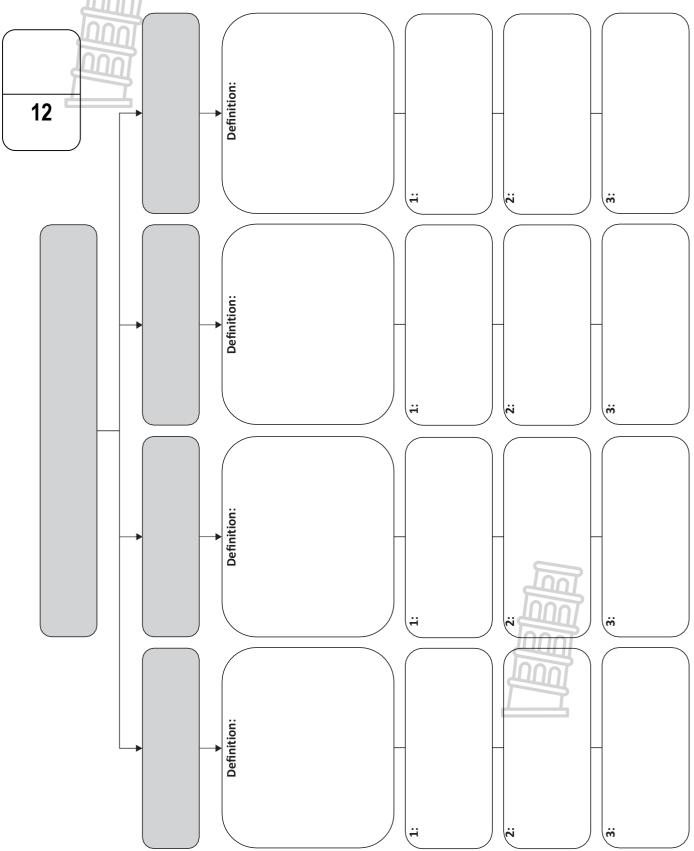




Worksheet 3

The Tree Map







Worksheet 4



Research/interview questions!

Conduct an interview or research on your chosen entrepreneur (business hero). Use the space below to prepare your interview questions. Ask things you would like to know about. Be creative! Also, remember to ask their permission if you are going to record your interview.

1.	
2.	
3.	
4.	
5.	
6	
7. <u> </u>	
8	
_	
	08

Worksheet 5





r to ask for permission	i from the person)	, but it is always best to	o also make god
		خصت ا	

Use this page to make notes while you interview your local hero. You can also record the interview or

Worksheet 6



Presentation on local hero

Discuss different findings in your group and decide on one local hero to present.

Items for Discussion	Details	Marks
Name of the business		
Form of Ownership		
Nature of the business		
Capital Contribution		05 Marks
Number of Employees (Local)		
Profit (Does it sustain the business)		
(Social Responsibility) Contribution to the community.		
Challenges in the business		
	Name of the business Form of Ownership Nature of the business Capital Contribution Number of Employees (Local) Profit (Does it sustain the business) (Social Responsibility) Contribution to the community.	Name of the business Form of Ownership Nature of the business Capital Contribution Number of Employees (Local) Profit (Does it sustain the business) (Social Responsibility) Contribution to the community.

Worksheet 7



Choosing the form of ownership

Based on your knowledge of different forms of ownership, choose **ONE** form of ownership and support your choice using factors stated below:

o	Factors determining the choice of your ownership	Explanations of each factor
7.1.	Capital contribution:	
.2.	Liability of the business:	
'.3.	Continuity:	
	Continuity.	
⁷ .4.	Taxation:	







